# **Customer Connection**

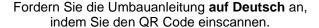


Schindler Miconic MX-GC

#### **Dokumentationshistorie**

Nr.	Ver.	Stand	Bearbeiter
1	1.0	21.04.21	APöt
2	1.1	11.10.21	CSA
3	1.2	17.03.22	APöt
4	1.3	22.08.22	APöt







Demandez les instructions d'instruction de montage **en français**, en scannant le code QR.

Langer & Laumann Ing.-Büro GmbH Wilmsberger Weg 8 48565 Steinfurt Germany

Tel.: +49 (2552) 92791 0

www.lul-ing.de info@lul-ing.de

## © 2021 Langer & Laumann Ingenieurbüro GmbH All rights reserved

All rights for these operating instructions and the product described therein are reserved for Langer & Laumann Ingenieurbüro GmbH or their suppliers. In accordance with the laws of copyright protection, these operating instructions may not be copied in whole or in part without written approval of Langer & Laumann Ingenieurbüro GmbH, except as part of normal use of the product or to create a back-up copy. However, this exceptional provision does not extend to copies created for third parties or that are sold or transferred to third parties in any other manner. The whole of the material acquired (including all back-up copies) may, however, be transferred to third parties or made available on loan. According to the provisions of the law, preparing a translation also falls under the definition of copying.

Langer & Laumann Ingenieurbüro GmbH assumes no warranty or guaranty for the content of these operating instructions. It declines any legal guaranty regarding the marketability or suitability for a specific purpose. Langer & Laumann Ingenieurbüro GmbH is not responsible for errors in these operating instructions or for direct or indirect damages associated with delivering, performing or using these operating instructions. Langer & Laumann Ingenieurbüro GmbH reserves the right to revise these operating instructions from time to time without advance notification and to make changes to the content.

File: 1.20.91660 Dokumentation Schindler Miconic\_V1.1\_en.docx Printing date 22.08.2022 12:34:00

## content

1 <i>P</i>	About these instructions	2
1.1	General information	4
1.2	Explanation of symbols	4
	General safety requirements	5
2.1	Delivery	6
2.2	Safety and accident prevention requirements	6
2.3	Qualified personnel as defined by VDE 0105	6
2.4		
ma	terial	7
2.5	Other important safety instructions	7
3 D	Description	8
4 C	Connection diagram	8
4.1	Indicators for LON bus	_ 10
4.2	Indicators for discrete control	_ 10
5 S	Schindler Miconic MX-GC can use with:	_ 11
6 5	Schindler Miconic MX-GC can not use with	14

## 1 About these instructions

### 1.1 General information

Please read this operating instruction attentively before you install the TSG door operator and put into operation. Note the cap. 2 General safety requirements / page 5. For further using please keep the operating instructions on hand.

The operating instructions are to assist you to mount the TSG door operator and its components and to put into operation. The operating instructions contain important information for safely and correctly to mount the TSG door operator and put into operation.

The operating instructions are applicable for the TSG door operator from hardware version V4.03 and software version V4.60.12.

By following this operation instruction, you will avoid danger, costs of repair, downtime, increase reliability and service life of the TSG door operator.

In addition to our recommendations, it is imperative to comply with any local safety regulations that may be in force in the country where the operator is installed.

The manual only applies to components supplied by Langer & Laumann Ing. -Büro GmbH for any other component used, please refer to the supplier's instructions.

The manual describes the standard TSG door operator application only. Due to the wide range of its application, these may not apply to all the application possible. Please consult Langer & Laumann Ing. -Büro GmbH (+49 (2552) 92791 0) for any special application.

## 1.2 Explanation of symbols



#### **WARNING:**

This symbol directs your attention to a possible hazard that could lead to severe bodily injuries or death.



### **CAUTION:**

This symbol directs your attention to a possible hazard that could lead to minor bodily injuries. The same symbol is also used to warn of potential damage to property.



#### NOTE:

Your attention is drawn to applications and other useful information.

## 2 General safety requirements

The TSG door operator is designed exclusively for operation of horizontal and vertical sliding doors or removable protection device. The manufacturer assumes no liability for applications that fall outside the defined area of usage. The TSG door operator carries electrical and mechanical hazards. Failure to observe the instructions in these operating instructions may result in death, severe bodily injuries or significant property damage.

The TSG door operator is built according to the state of the art and recognized safety engineering rules and is intended exclusively for normal industrial usage. If it is used for any other purpose, the manufacturer must in every case be consulted. Otherwise no liability is assumed for personal injury or property damage. Any other or more extensive use is considered contrary to designated use and may result in personal injury for the user or third parties as well as damage to property.



#### **WARNING:**

When electrical devices are in operation, certain parts of the devices conduct dangerous voltage. Failure to observe the operating instructions may therefore result in serious bodily injuries or property damage! Observance of the warning notices in these operating instructions is absolutely mandatory. While the TSG is starting up, door movements cannot always be controlled externally. During commissioning, an authorized person located at the door must ensure that

no other persons can reach the area close to the door. Permissible forces and energy levels must be checked by a qualified person after the door has been commissioned.



#### **WARNING:**

The TSG door operator has to be installed so that hazards are excluded to moving points (e.g. installation of protection devices to motor shaft, counter roller, tooth belt).



### **WARNING:**

When operating on a vertically guided door care must be taken to ensure that it cannot lead to uncontrolled movements in the failure of the TSG door operator. This can be prevented by, for example, use of counterweights. It is necessary to provide a customer-supplied mounting protection against means breakage. The exporting specialist must check the structure corresponding to the commissioning at the door.

## 2.1 Delivery

Using the delivery note and the operating instructions, check the delivered components to ensure completeness. At the same time perform a visual inspection for damage of delivered materials. While unpacking, check:

- Whether there is any visible mechanical damage to components.
- Whether the lengths of the cables included with delivery are correct.



#### **CAUTION:**

Electrostatic discharge, mechanical load, moisture and dirt will damage or destroy electronic components.

Leave electronic components in their original packages until they are installed.

If damage occurred during shipping, a claim must be filed immediately with the shipping company. If components are missing, inform the supplier immediately.

## 2.2 Safety and accident prevention requirements

In addition to the instructions in these operating instructions, you must also observe safety and accident prevention requirements as specified by law. Persons responsible for the safety of the system must ensure the following:

- Only appropriately qualified personnel are permitted to work on and with the TSG door operator.
- All personnel who work with the TSG door operator must be familiar with all warning signs and measures listed in the description here for installation, control and operation of the TSG door operator.
- Unqualified personnel are prohibited from working on the TSG door operator.
- Personnel must have knowledge of first aid measures and on-site rescue equipment.

## 2.3 Qualified personnel as defined by VDE 0105

Qualified personnel mean persons who has received by virtue of their training, experience, instructions and knowledge of applicable standards, specifications, accident prevention requirements and operating conditions have been authorized by the person responsible for the safety of the system to perform necessary activities.

# 2.4 Exclusion of any guarantee when changes or conversions are made or installation of foreign material

Before any work is performed on the electrical or mechanical parts of the system, the TSG door operator must be disconnected from the mains voltage. Unauthorized changes or conversions to or in the TSG door operator, its components or accessories or installation of foreign material will automatically exclude all claims under the warranty. These safety instructions do not claim to be complete. The manufacturer assumes no liability for damages or operating malfunctions which may occur due to failure to observe these operating instructions.

#### **WARNING:**

Unauthorized changes to the drive or installation of non-original replacement parts shall exclude any liability on the part of the manufacturer for resulting damages.



#### **WARNING:**

By using the unreleased cable forfeit the examination certificate 44780 1309930301 and the certificate of conformity for equipment manufacturer.

## 2.5 Other important safety instructions

The purchaser, designer and/or fitter of the TSG door control unit and its components is responsible for its correct and safe use. He must ensure that all state and local laws and regulations regarding the safety of power-operated doors as well as the relevant state health and safety regulations are observed.

Langer & Laumann Ing. -Büro GmbH is not responsible for accidents and/or consequential damage that could result from the application or use of the door control unit TSG and its components. Our maximum obligation and warranty is limited to the reimbursement of the costs of the sold product.

Langer & Laumann Ing. -Büro GmbH makes no specifications or recommendations for suitability for specific safety gate concepts. The purchaser, designer and/or installer of the TSG door control unit must decide for himself whether the drive is suitable for a given application. Langer & Laumann Ing. -Büro GmbH also declines all responsibility for damage or injury resulting from changes to the drive, including changes to software parameters. Employees of Langer & Laumann Ing. -Büro GmbH are not authorized to modify these conditions without the written consent and legally valid signature of the responsible authorities.

# 3 Description

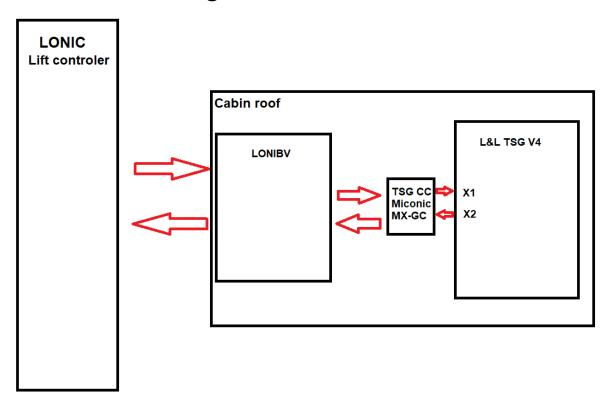
TSG CC Miconic MX-GC is a part of Langer & Laumann Ing.-Büro GmbH Customer Connection series. It is a simple plug and play solution for connecting TSG V4 with Miconic MX-GC lift controller.



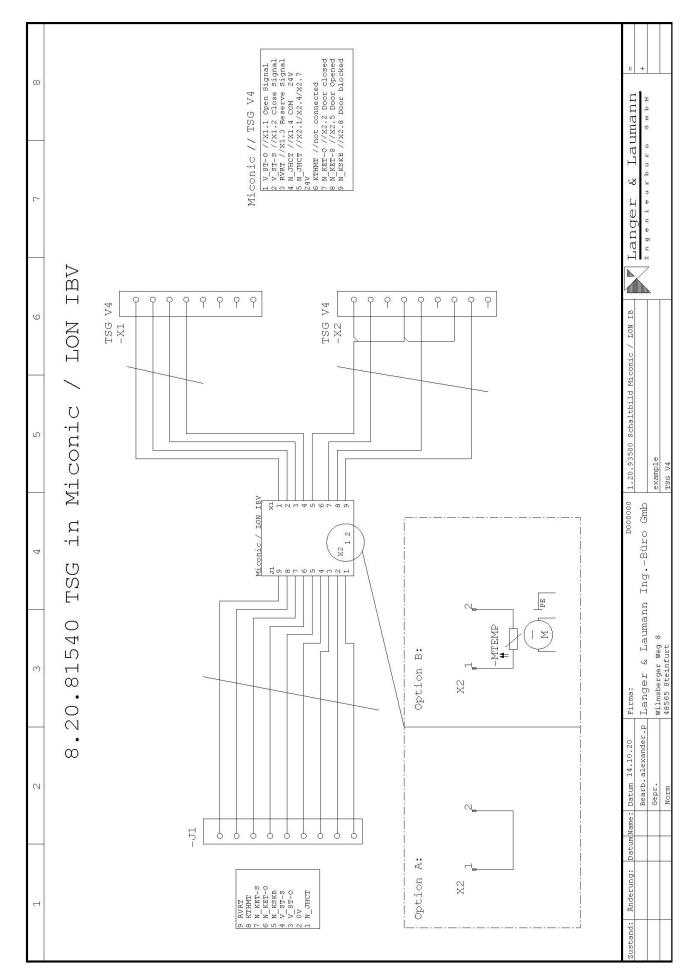
## NOTE:

This article does not support LON Bus. Make sure that your current operator is discrete connected. Please contact us if you are not sure.

# 4 Connection diagram



# Langer & Laumann®



## 4.1 Indicators for LON bus

- door operator type number starts with IDD
- door operator is directly connected with "Lonic" on wiring diagram
- The door operator includes a motor together in one housing.

## 4.2 Indicators for discrete control

- door operator type number starts with VF
- door operator is built in case with another electronic (motor and electronic are separately)
- electronic "Sematic LONIBV" is on the cabin roof

## 5 Schindler Miconic MX-GC can use with:

Sematic LONIBV:

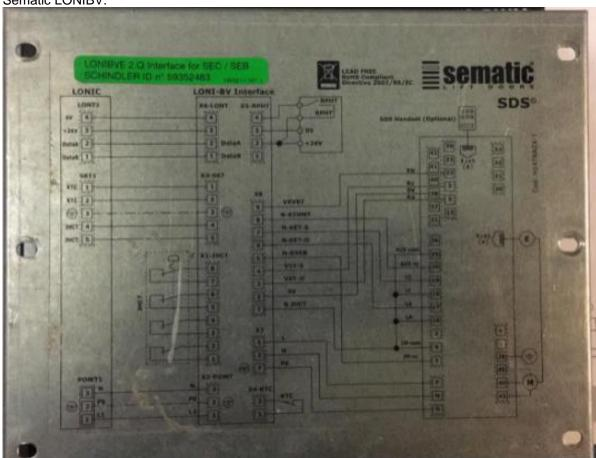



Abb. 1 Sematic LONIBV cover



**Abb.2 Sematic LONIBV inside** 

Lust door operator (discreet control):



Abb. 2 LUST door operator




Abb. 3 LUST door operator view 2




Abb. 4 Lust door operator without LON bus

## 6 Schindler Miconic MX-GC can not use with



Abb. 5 LUST door operator with LON bus